# 2008-2009 District of Arizona Annual Report of Statistics



Published by Office of the Clerk of Court For the District of Arizona

February 28, 2010

*The 2009 District of Arizona Annual Statistics Report* is published by the Clerk of Court and represents data from the most recent fiscal year (October 1, 2008 to September 30, 2009) and, when available, historical data for comparison. The findings highlight caseload indicators in both criminal and civil areas, workload statistics, and other statistical information from the district's Probation and Jury Services Offices.

Statistical reports include:

#### **District Specific Statistics**

Caseload Statistics	
Civil Case Filings	. Page 5
Civil Case Filings – Weighted	. Page 6
Civil Case Filings – Major Case Type	
Civil Case Terminations	
Civil Case Terminations – Weighted	. Page 9
Civil Case Terminations – Major Case Type	Page 10
Criminal Case Filings	
Criminal Case Terminations	Page 12
Criminal Defendant Filings	Page 13
Criminal Defendant Filings – Weighted	
• Criminal Defendant Filings – Major Type of Offense	Page 15
Criminal Defendant Terminations	
Criminal Defendant Terminations – Weighted	Page 17
Criminal Defendant Terminations – Major Type of Offense	Page 18
Workload Statistics	
District Judge Time in Court (Yearly Total for All Judges)	Page 10
<ul> <li>District Judge Time in Court (Average Hours Per Judge)</li> </ul>	0
<ul> <li>Magistrate Judge Time in Court (Criminal Hours – All Judges)</li> </ul>	-
<ul> <li>Magistrate Judge Time in Court (Civil Hours – All Judges)</li> </ul>	-
<ul> <li>Magistrate Judge Time in Court (Criminal Hrs – Avg Per Judge) .</li> </ul>	-
<ul> <li>Magistrate Judge Time in Court (Civil Hours – Avg Per Judge)</li> </ul>	-
<ul> <li>District Judge Civil Trial Information</li> </ul>	0
District Judge Criminal Trial Information	-
District Judge Civil Trial Length	-
District Judge Criminal Trial Length	-
<ul> <li>Petty Dispositions</li> </ul>	-
<ul> <li>Misdemeanor Dispositions</li> </ul>	0
<ul> <li>Petty Dispositions By Type</li> </ul>	•
<ul> <li>Misdemeanor Dispositions By Type</li> </ul>	-
<ul> <li>Magistrate Judge Workload - Preliminary Proceedings FY 08/09</li> </ul>	0
	Page 28

•	Magistrate J	udge Workload	- Consent Case Activity		Page 30
-	magistrate 0	uuge workioau	- Consent Case Activity	• • • • • • • • • • • • • • • • • • • •	I age JU

#### **Division Specific Statistics**

#### **Caseload Statistics** Civil Case Filings ..... Page 32 • Civil Case Filings – Weighted ..... Page 33 • • Civil Case Filings - Major Case Type - Phoenix / Tucson ...... Page 34 Civil Case Terminations ...... Page 35 Civil Case Terminations – Weighted ..... Page 36 • Civil Case Terminations - Major Case Type - Phoenix / Tucson . Page 37 Criminal Case Filings ...... Page 38 Criminal Case Terminations ...... Page 39 Criminal Defendant Filings ...... Page 40 Criminal Defendant Filings – Weighted ..... Page 41 • • Criminal Defendant Filings – Major Type of Offense ...... Page 42 Criminal Defendant Terminations ...... Page 43 • Criminal Defendant Terminations – Weighted ...... Page 44 Criminal Defendant Terminations – Major Type of Offense ...... Page 45 • Workload Statistics District Judge Time in Court (Yearly Total for All Judges) ...... Page 46 District Judge Time in Court (Average Hours Per Judge) ..... Page 46 • • Magistrate Judge Time in Court (Criminal Hours – All Judges) .. Page 47 Magistrate Judge Time in Court (Civil Hours - All Judges) ...... Page 47 • Magistrate Judge Time in Court (Criminal Hrs – Avg Per Judge) . Page 48 • • Magistrate Judge Time in Court (Civil Hours – Avg Per Judge) .... Page 48 District Judge Civil Trial Information – Phoenix/Tucson ...... Page 49 District Judge Criminal Trial Information – Phoenix/Tucson...... Page 51 District Judge Civil Trial Length – Phoenix/Tucson...... Page 53 • District Judge Criminal Trial Length – Phoenix/Tucson ...... Page 55 • Petty Dispositions ...... Page 57 Misdemeanor Dispositions ..... Page 57 • Petty Dispositions By Type..... Page 58 Misdemeanor Dispositions By Type..... Page 59 • Magistrate Judge Workload - Preliminary Proceedings FY 08/09 Page 60 • Magistrate Judge Workload - Duties Under § 636(b) FY 08/09 .. Page 62 • Magistrate Judge Workload - Consent Case Activity ..... Page 64 •

#### **Jury Services Statistics**

• District Jury Utilization Submitted to the AO FY 2009 ...... Page 66

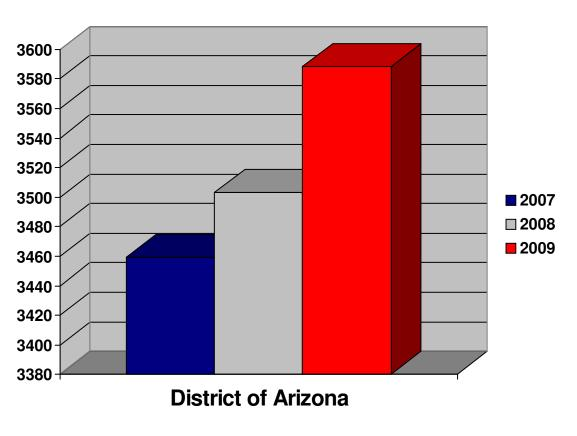
•	District Jury Utilization Adjusted for DAZ FY 2009	Page 67
•	District Naturalizations/Name Changes	Page 68

#### **Probation Statistics**

•	Presentence Report Completions	Page	70
•	Presentence Report Completions – Phoenix	Page	71
•	Presentence Report Completions – Tucson	Page	72
•	Presentence Reports Completed – FY04 to FY09	Page	73
•	District's Supervision Caseload 2009	Page	74
•	Supervision Workload for Fiscal Year 09 – Activated Cases	Page	75
•	Average Caseload per Office for Fiscal Year 2009	Page	76
•	Successful Terminations Fiscal Year 2009	Page	77
•	Revocation by Type Fiscal Year 2009	Page	78

#### **Appendices**

•	A – Nature of Suit Codes Used in Civil Litigation	Page 79
•	B – Offense Types Used in Criminal Categories	Page 80

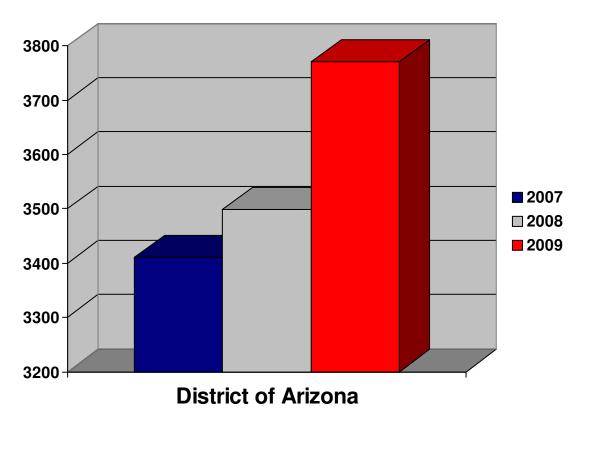


**Civil Filed Cases** 

	FY2007	FY2008	FY2009	% Increase '08 to '09
Civil Total	3,459	3,503	3,588	2.4%

NOTE: Each filing in a civil case pertains to the complaint or petition that has been submitted to the Court for action. Filings for civil cases count as one filing regardless of the number of parties associated with the case. Civil filings in this report consist of civil and sealed civil cases. Data here are comparable to Table C-1 Civil Cases information published by the AO.

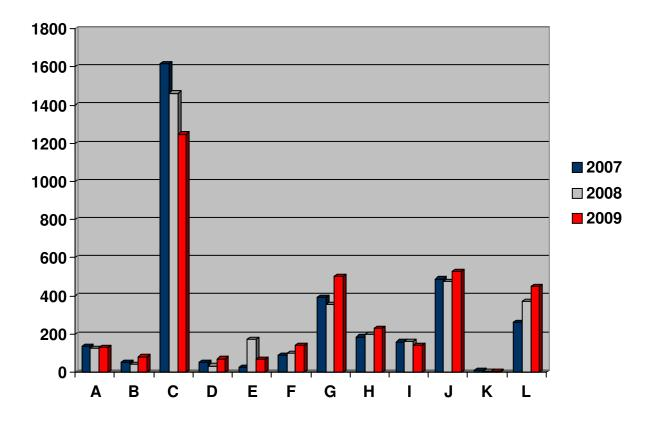
**Civil Filed Weighted Cases\*** 



	FY2007	FY2008	FY2009	% Increase '08 to '09
Civil Total	3,410	3,498	3,770	7.8%

NOTE: Weighted case filings differ from case filings in general as they only include original proceedings, removals from state court, and transfers from other districts. All other case filing types (remands, reopens, etc) are excluded.

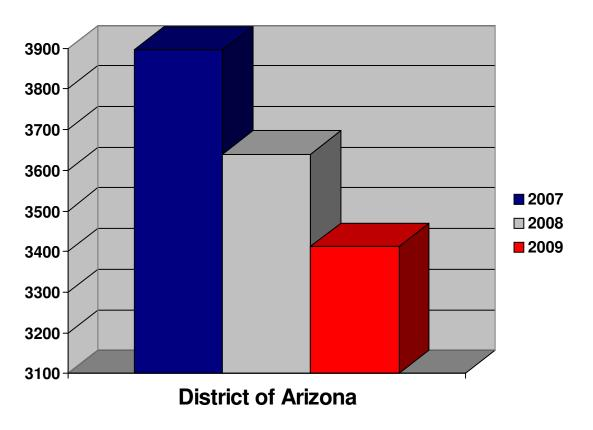
**Civil Filed Cases by Major Case Type** 



				% Increase
	FY2007	FY2008	FY2009	'08 to '09
A - Social Security	136	125	130	4.0%
B - Personal Injury/Product Liability	50	41	81	97.6%
C - Prisoner Petitions	1,618	1,463	1,248	-14.7%
D - Forfeitures/Penalties and Tax Suits	50	33	70	112.1%
E - Real Property	24	172	66	-61.6%
F - Labor Suits	87	100	140	40.0%
G - Contracts	392	355	502	41.4%
H - Torts (NOT Pers Inj/Prod Liab)	185	198	228	15.2%
I - Copyright, Patent, and Trademark	159	162	141	-13.0%
J - Civil Rights	489	477	530	11.1%
K - Antitrust	9	4	4	0.0%
L - All Other Civil	260	373	448	20.1%
Total	3,459	3,503	3,588	2.4%

NOTE: A complete list of Nature of Suits used in each category can be found in Appendix A. Data here are comparable to Table C-2 Civil Cases information published by the AO.

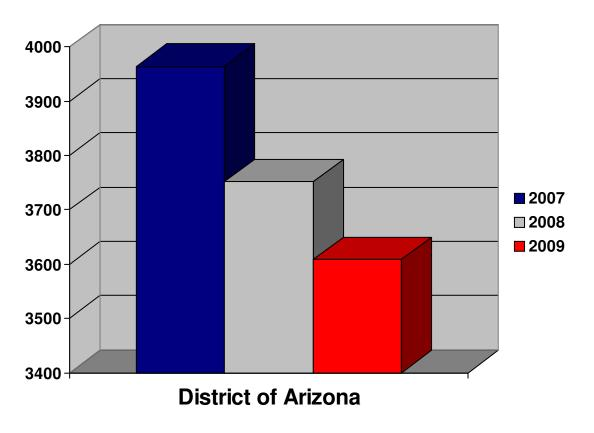
**Civil Terminated Cases** 



	FY2007	FY2008	FY2009	% Increase '08 to '09
Civil Total	3,896	3,640	3,412	-6.3%

NOTE: Termination of a civil case is the final settlement in the case. Terminations include both civil and sealed cases. Data here are comparable to Table C-2 Civil Case information published by the AO.

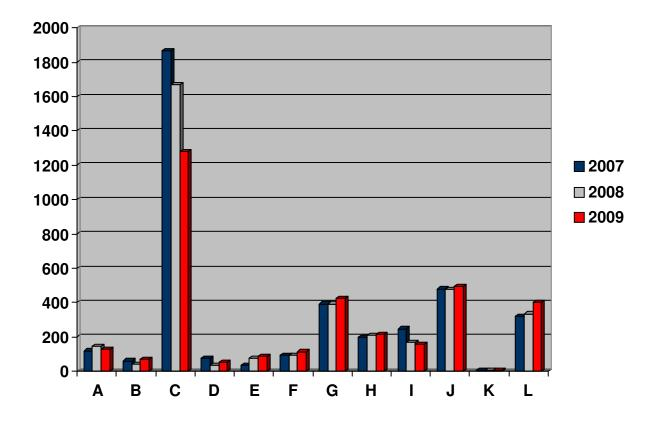
**Civil Terminated Weighted Cases\*** 



	FY2007	FY2008	FY2009	% Increase '08 to '09
Civil Total	3,964	3,752	3,608	-3.8%

NOTE: Weighted case terminations differ from case terminations in general as they only include original proceedings, removals from state court, and transfers from other districts. All other case types (remands, reopens, etc) are excluded.

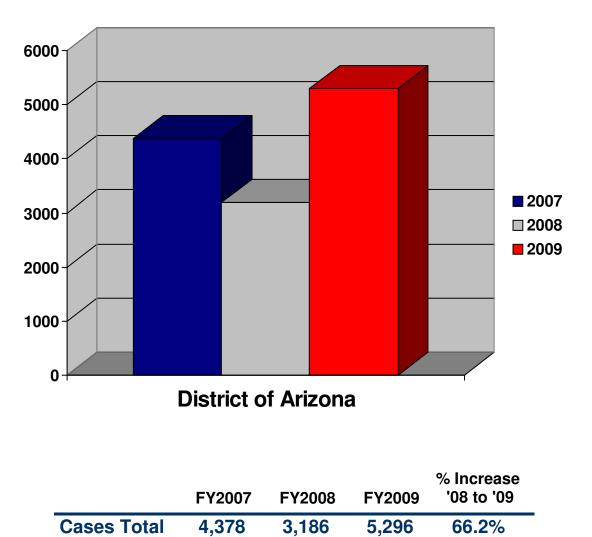
#### **Civil Terminated Cases by Major Case Type**



				% Increase
	FY2007	FY2008	FY2009	'08 to '09
A - Social Security	118	145	128	-11.7%
B - Personal Injury/Product Liability	61	42	67	59.5%
C - Prisoner Petitions	1,867	1,670	1,279	-23.4%
D - Forfeitures/Penalties and Tax Suits	77	33	50	51.5%
E - Real Property	36	74	87	17.6%
F - Labor Suits	94	92	112	21.7%
G - Contracts	392	392	424	8.2%
H - Torts (NOT Pers Inj/Prod Liab)	199	208	213	2.4%
I - Copyright, Patent, and Trademark	246	169	155	-8.3%
J - Civil Rights	479	477	492	3.1%
K - Antitrust	7	4	3	-25.0%
L - All Other Civil	320	334	402	20.4%
Total	3,896	3,640	3,412	-6.3%

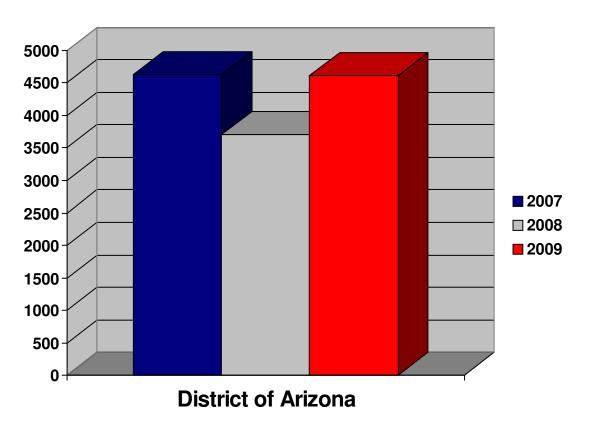
NOTE: A complete list of Nature of Suits used in each category can be found in Appendix A. Data here are comparable to Table C-4 Civil Cases information published by the AO.

**Criminal Cases Filed** 



NOTE: Criminal case filings represent Felony cases and Class A Misdemeanor cases where defendant(s) consented to proceed before a Magistrate Judge. Data here are comparable to Table D-1 Cases information published by the AO.

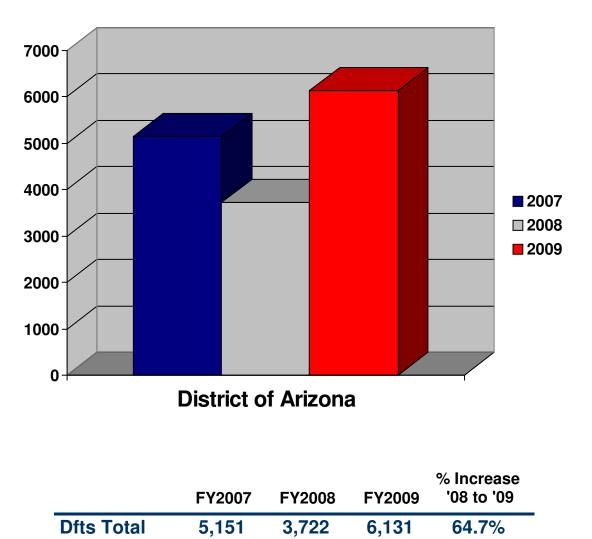
**Criminal Cases Terminated** 



	FY2007	FY2008	FY2009	% Increase '08 to '09
Cases Total	4,627	3,705	4,608	24.4%

NOTE: Criminal case terminations represents Felony cases and Class A Misdemeanor cases where defendant(s) consented to proceed before a Magistrate Judge. Data here are comparable to Table D-1 Cases information published by the AO.

**Criminal Defendants Filed** 



NOTE: Each filing is associated with a single defendant against whom criminal charges have been filed. When a case involves multiple defendants, multiple filings are reported. Criminal defendant filings represent Felony defendants and Class A Misdemeanor defendants who consented to proceed before a Magistrate Judge. Data here are comparable to Table D-1 Defendants information published by the AO.

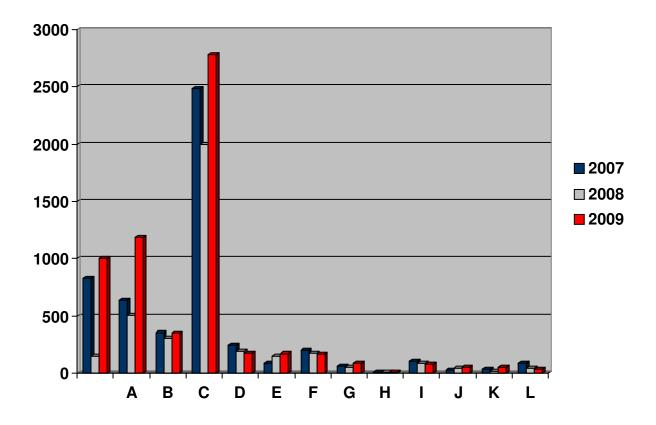
**Criminal Filed Weighted Defendants\*** 

**District of Arizona** 

	FY2007	FY2008	FY2009	% Increase '08 to '09
Dfts Total	3,331	2,658	3,932	47.9%

NOTE: Weighted defendant filings differ from defendant filings in general as they only include original proceedings, removals from state court, and transfers from other districts. All other defendant filing types (remands, reopens, retrials, reinstatements, etc) are excluded. When multiple criminal charges are filed against a defendant, the most severe charge is counted for weighting purposes.

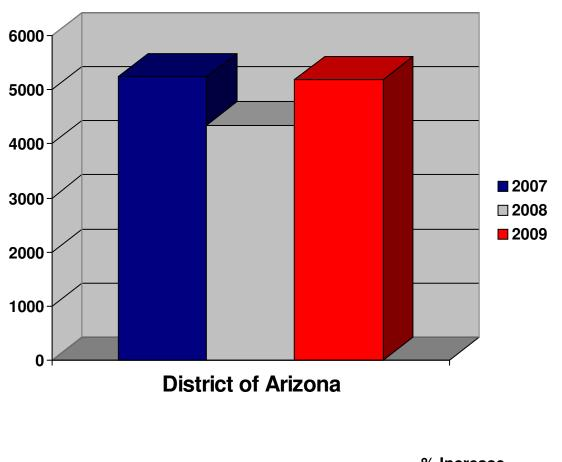
#### **Criminal Defendants Filed by Major Case Type**



				% Increase
	FY2007	FY2008	FY2009	'08 to '09
A - Marijuana	636	503	1,189	136.4%
B - All Other Drugs	353	302	345	14.2%
C - Immigration	2,483	1,994	2,782	39.5%
D - Firearms and Explosives	245	189	172	-9.0%
E - Fraud	84	151	170	12.6%
F - Violent Offenses	203	176	164	-6.8%
G - Sex Offenses	63	50	89	78.0%
H - Forgery and Counterfeiting	9	9	8	-11.1%
I - Larceny and Theft	106	88	76	-13.6%
J - Justice System Offenses	24	46	52	13.0%
K - Regulatory Offenses	36	21	49	133.3%
L - All Other Criminal Felony Cases	83	43	35	-18.6%
Total	4,325	3,572	5,131	43.6%

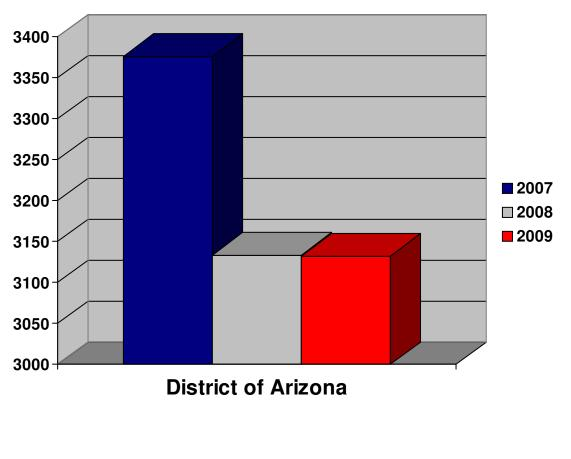
NOTE: A complete list of Offense Types used in each category can be found in Appendix B. Data here are comparable to Table D-2 Defendants information published by the AO. Misdemeanor defendant filings are excluded.

**Criminal Defendants Terminated** 



	FY2007	FY2008	FY2009	% Increase '08 to '09
Dfts Total	5,230	4,345	5,184	19.3%

NOTE: Each termination is associated with a single defendant against whom criminal charges have been terminated. Criminal defendant terminations represents Felony defendants and Class A Misdemeanor defendants who consented to proceed before a Magistrate Judge. Data here are comparable to Table D-1 Defendants information published by the AO.



#### **Criminal Terminated Defendants Weighted\***

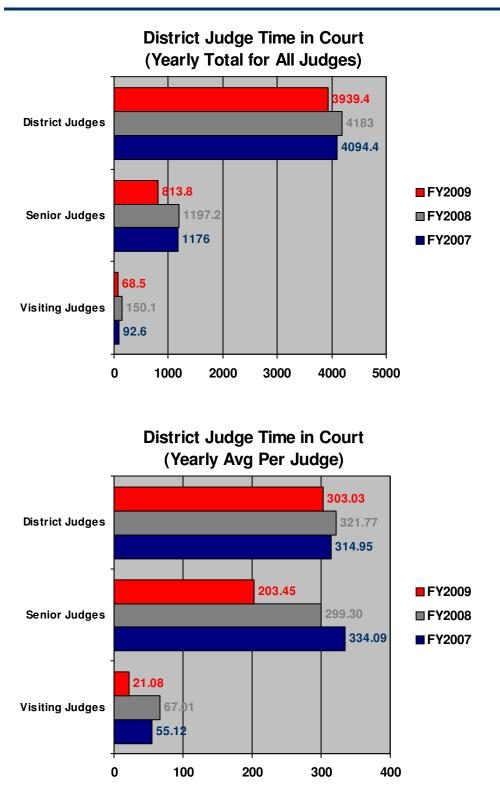
	FY2007	FY2008	FY2009	% Increase '08 to '09
Dfts Total	3,376	3,134	3,133	0.0%

NOTE: Weighted defendant terminiations differ from defendant terminations in general as they only include original proceedings, removals from state court, and transfers from other districts. All other defendant types (remands, reopens, retrials, reinstatements, etc) are excluded. When multiple criminal charges are terminated for a defendant, the most severe charge is counted for weighting purposes.

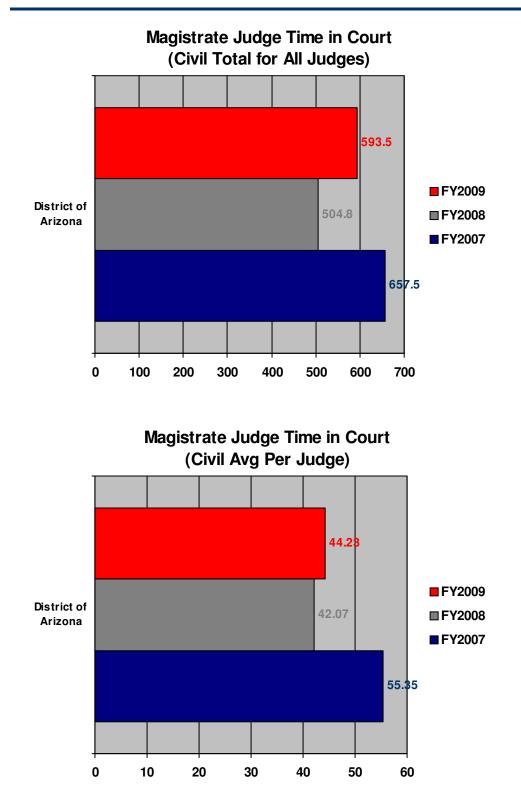
**Criminal Defendants Terminated by** Major Case Type 2500 2000 1500 2007 **2008** 2009 1000 500 0 С Α В D Ε F G Н Т J Κ L

				% Increase
	FY2007	FY2008	FY2009	'08 to '09
A - Marijuana	624	634	638	0.6%
B - All Other Drugs	413	349	324	-7.2%
C - Immigration	2,348	2,320	2,430	4.7%
D - Firearms and Explosives	257	218	187	-14.2%
E - Fraud	158	103	86	-16.5%
F - Violent Offenses	176	205	139	-32.2%
G - Sex Offenses	50	61	62	1.6%
H - Forgery and Counterfeiting	6	12	10	-16.7%
I - Larceny and Theft	110	86	77	-10.5%
J - Justice System Offenses	32	34	49	44.1%
K - Regulatory Offenses	68	46	50	8.7%
L - All Other Criminal Felony Cases	61	53	45	-15.1%
Total	4,303	4,121	4,097	-0.6%

NOTE: A complete list of Offense Types used in each category can be found in Appendix B. Data here are comparable to Table D-4 Defendants information published by the AO. Misdemeanor terminations are excluded.



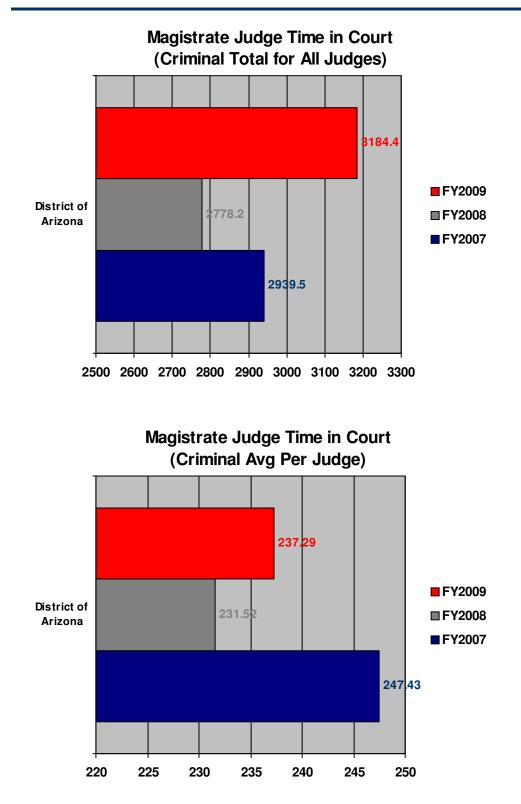
\* In 2007, there were seven Visiting Judges. In 2008, there were eight Visiting Judges. In 2009, there were four Visiting Judges.



\* In 2007, there were six MJs in Phoenix for ten months and five MJs for two months; six MJs in Tucson.

\* In 2008, there were six MJs in Phoenix, six MJs in Tucson.

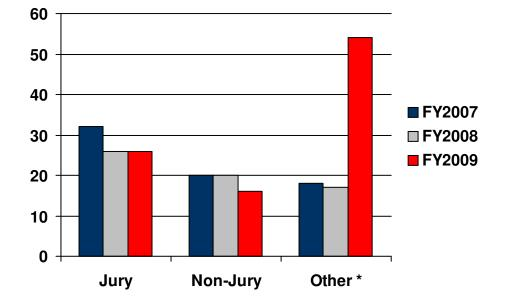
\* In 2009, there were six MJs in Phoenix, one part-time magistrate for 5 months; six MJs in Tucson for three months and seven MJs for 9 months.



\* In 2007, there were six MJs in Phoenix for ten months and five MJs for two months; six MJs in Tucson.

\* In 2008, there were six MJs in Phoenix, six MJs in Tucson.

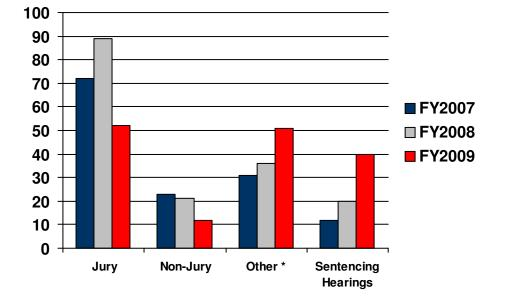
\* In 2009, there were six MJs in Phoenix, one part-time magistrate for 5 months; six MJs in Tucson for three months and seven MJs for 9 months.



#### **Total Civil Trials**

				% Increase
Trial Type	FY2007	FY2008	FY2009	'08 to '09
Jury	32	26	26	0.0%
Non-Jury	20	20	16	-20.0%
Other *	18	17	54	217.6%
<b>Civil Trial Totals</b>	70	63	96	52.4%

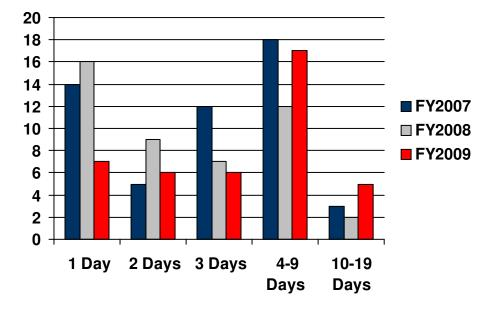
NOTE: Data are attributed to the FY in which the trial completes. "Other" trials includes contested hearings on motions for preliminary injunctions, temporary restraining orders, evidence, or other matters not resulting in a final judgment or verdict. Data here are comparable to Table T-1 Civil Trials information published by the AO.



#### **Total Criminal Trials**

			•	% Increase
Trial Type	FY2007	FY2008	FY2009	'08 to '09
Jury	72	89	52	-41.6%
Non-Jury	23	21	12	-42.9%
Other *	30	36	44	22.2%
Sentencing Hearing	12	20	40	100.0%
Criminal Trial Totals	s 137	166	148	-10.8%

NOTE: Data are attributed to the FY in which the trial completes. "Other" trials includes contested hearings on motions for preliminary injunctions, temporary restraining orders, evidence, or other matters not resulting in a final judgment or verdict. Data here are comparable to Table T-1 Criminal Trials information published by the AO.

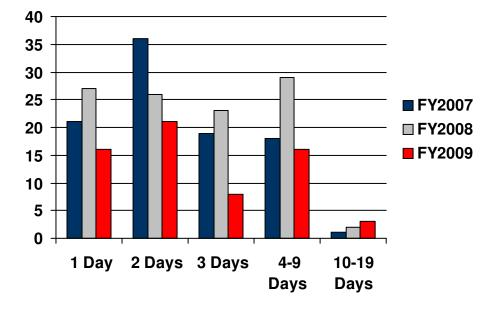


Length of Civil Trials

	EV0007	<b>E</b> V0000		% Increase
	FY2007	FY2008	FY2009	'08 to '09
1 Day	14	16	7	-56.3%
2 Days	5	9	6	-33.3%
3 Days	12	7	6	-14.3%
4-9 Days	18	12	17	41.7%
10-19 Days	3	2	5	150.0%
Trial Days Totals	52	46	41	-10.9%

Note: includes trials conducted by district and appellate judges only. All trials conducted by magistrate judges are excluded. Excludes hearings on supervised release proceedings, probation revocation proceedings, hearings on contested motions, and other contested proceedings not resulting in a verdict or judgment. Only includes Non-Jury and Jury trials. Data here are comparable to Table T-2 Trial Lengths information published by the AO.

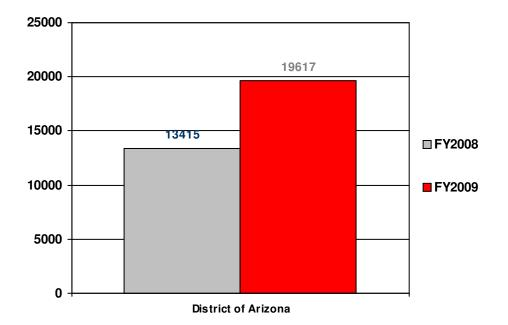




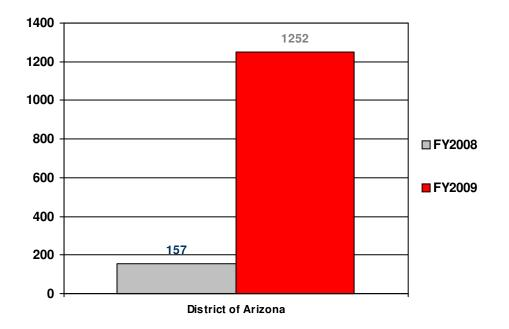
			c	% Increase
	FY2007	FY2008	FY2009	'08 to '09
1 Day	21	27	16	-40.7%
2 Days	36	26	21	-19.2%
3 Days	19	23	8	-65.2%
4-9 Days	18	29	16	-44.8%
10-19 Days	1	2	3	50.0%
Trial Days Totals	95	107	64	-40.2%

Note: includes trials conducted by district and appellate judges only. All trials conducted by magistrate judges are excluded. Excludes hearings on supervised release proceedings, probation revocation proceedings, hearings on contested motions, and other contested proceedings not resulting in a verdict or judgment. Only includes Non-Jury and Jury trials. Data here are comparable to Table T-2 Trial Lengths information published by the AO.

#### Magistrate Judge Petty Offense Dispositions



#### Magistrate Judge Misdemeanor Dispositions



NOTE: Misdemeanor dispositions are Class A Misdemeanor cases where defendant(s) consented to proceed before a Magistrate Judge. Petty dispositions do not include CVB dispositions. Data here are comparable to Table M-1a and M-2a Defendants Disposed information published by the AO.

			% Increase
	FY2008	FY2009	<u>'08 to '09</u>
Alcohol	48	44	-8.3%
Assault	11	16	45.5%
Camping	6	16	166.7%
DestroyProp	3	2	-33.3%
Disorderly	18	21	16.7%
Drugs	4	15	275.0%
DwiDui	70	70	0.0%
Fraud	5	7	40.0%
HuntFish	25	38	52.0%
Immigration	12,085	18,922	56.6%
Other	35	35	0.0%
OtherTraffic	38	47	23.7%
Theft	3	5	66.7%
Timber	1	4	300.0%
Trespass	3	7	133.3%
Weapons	4	0	-100.0%
Total	12,359	19,249	55.7%

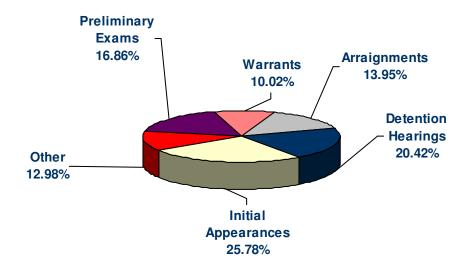
#### Petty Offense Dispositions by Type

#### **Misdemeanor Dispositions by Type**

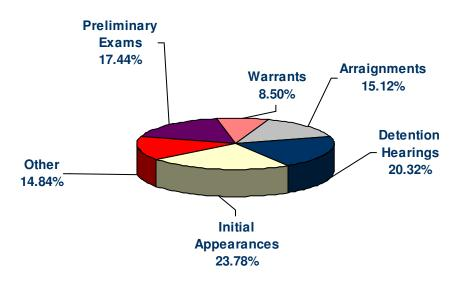
	FY2008	FY2009	% Increase '08 to '09
Mind Annult			
Misd Assault	6	3	-50.0%
Misd Drugs	0	0	0.0%
Misd Fraud	42	1,020	2328.6%
Misd Mail	5	6	20.0%
Misd Other	50	207	314.0%
Misd Theft	5	9	80.0%
Misd Traffic	4	2	-50.0%
Misd Trespass	2	0	-100.0%
Misd Weapons	0	1	100.0%
Total	114	1,248	994.7%

NOTE: Misdemeanor dispositions are Class A Misdemeanor cases where defendant(s) consented to proceed before a Magistrate Judge. Data here are comparable to Table M-1 Defendants Disposed information published by the AO. Petty Dispositions are all convictions in Petty Offense cases excluding CVB cases. Data there are comparable to Table M-2 Defendants Disposed information published by the AO.

#### MJ Preliminary Proceedings Under U.S. 28 § 636(a) - FY2008

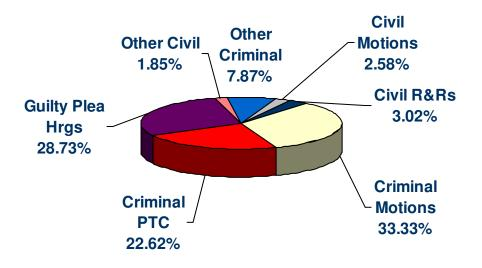


#### MJ Preliminary Proceedings Under U.S. 28 § 636(a) - FY2009

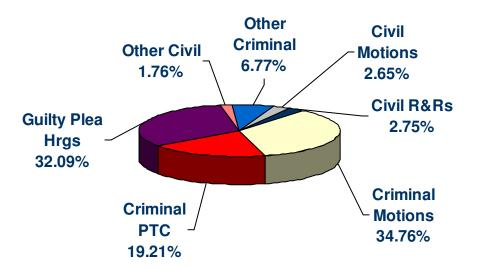


NOTE: Other category includes: attorney appointment, material witness, and bail review/nebbia hearings. Data here are comparable to Table M-3 Preliminary Proceeding information published by the AO.

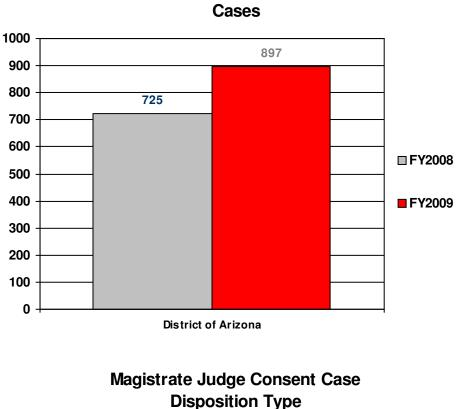
#### MJ DUTIES UNDER U.S. 28 § 636(b) - FY2008



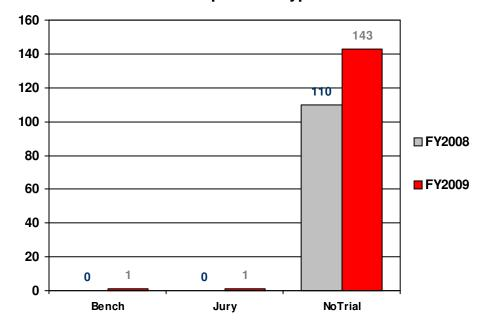
#### MJ DUTIES UNDER U.S. 28 § 636(b) - FY2009



Other Criminal includes: supervised release, mental compentency, evidentiary, motion, probation revocation hearings and writs. Other Civil includes: non-consent settlement conferences, pretrial conferences, evidentiary hearings, motion hearings, and fee applications. Data here are comparable to Table M-4 and M-4a Matters Handled by Magistration Judges information published by the AO.



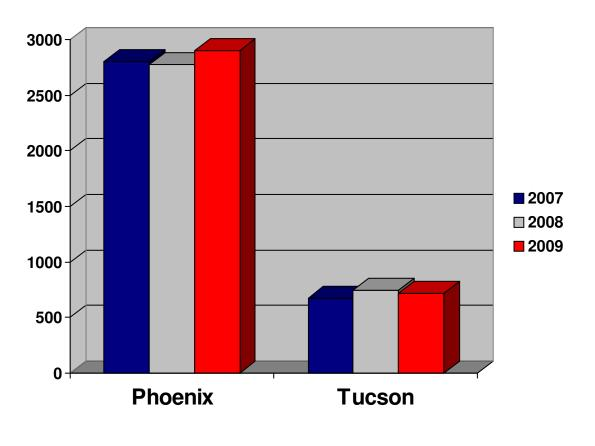
Magistrate Judge Orders Issued in Consent Cases



Data here are comparable to Table M-5 Civil Cases Terminated information published by the AO.

Division Specific Statistics

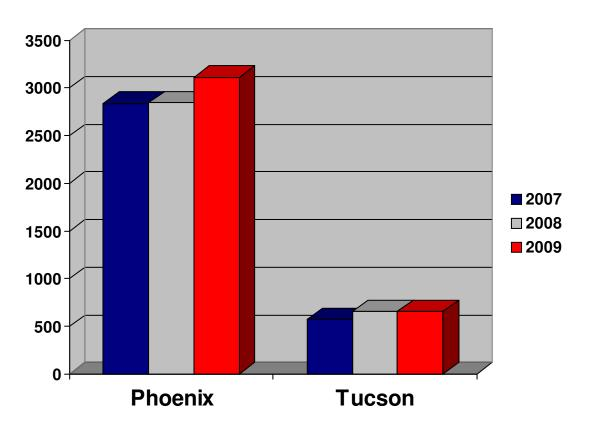
**Civil Filed Cases** 



	FY2007	FY2008	FY2009	% Increase '08 to '09
Phoenix	2,786	2,761	2,874	4.09%
Tucson	673	742	714	-3.77%
Civil Total	3,459	3,503	3,588	2.4%

NOTE: Each filing in a civil case pertains to the complaint or petition that has been submitted to the Court for action. Filings for civil cases count as one filing regardless of the number of parties associated with the case. Civil filings in this report consist of civil and sealed civil cases. Data here are comparable to Table C-1 Civil Cases information published by the AO.

**Civil Filed Weighted Cases\*** 



	FY2007	FY2008	FY2009	% Increase '08 to '09
Phoenix	2,837	2,842	3,112	9.50%
Tucson	573	656	658	0.29%
Civil Total	3,410	3,498	3,770	7.8%

NOTE: Weighted case filings differ from case filings in general as they only include original proceedings, removals from state court, and transfers from other districts. All other case filing types (remands, reopens, etc) are excluded.

#### **Civil Filed Cases by Major Case Type - Phoenix**

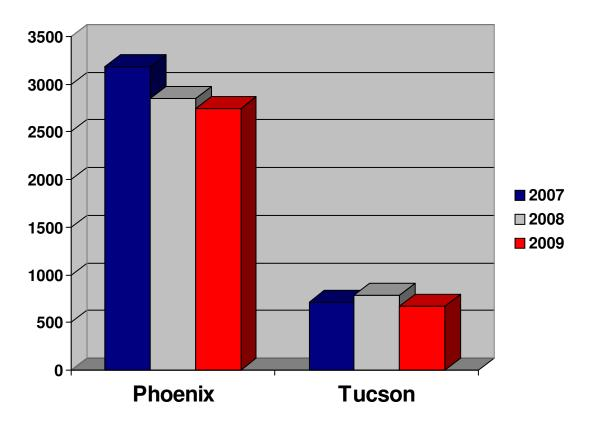
	FY2007	FY2008	FY2009	% Increase '08 to '09
A - Social Security	97	95	93	-2.1%
B - Personal Injury/Product Liability	43	33	70	112.1%
C - Prisoner Petitions	1,265	1,095	903	-17.5%
D - Forfeitures/Penalties and Tax Suits	30	20	42	110.0%
E - Real Property	22	142	61	-57.0%
F - Labor Suits	79	89	126	41.6%
G - Contracts	335	304	435	43.1%
H - Torts (NOT Pers Inj/Prod Liab)	130	151	185	22.5%
I - Copyright, Patent, and Trademark	139	149	128	-14.1%
J - Civil Rights	427	375	448	19.5%
K - Antitrust	8	3	3	0.0%
L - All Other Civil	211	305	380	24.6%
Total	2,786	2,761	2,874	4.1%

#### **Civil Filed Cases by Major Case Type - Tucson**

	FY2007	FY2008	FY2009	% Increase '08 to '09
A - Social Security	39	30	37	23.3%
B - Personal Injury/Product Liability	7	8	11	37.5%
C - Prisoner Petitions	353	368	345	-6.3%
D - Forfeitures/Penalties and Tax Suits	20	13	28	115.4%
E - Real Property	2	30	5	-83.3%
F - Labor Suits	8	11	14	27.3%
G - Contracts	57	51	67	31.4%
H - Torts (NOT Pers Inj/Prod Liab)	55	47	43	-8.5%
I - Copyright, Patent, and Trademark	20	13	13	0.0%
J - Civil Rights	62	102	82	-19.6%
K - Antitrust	1	1	1	0.0%
L - All Other Civil	49	68	68	0.0%
Total	673	742	714	-3.8%

NOTE: A complete list of Nature of Suits used in each category can be found in Appendix A. Data here are comparable to Table C-2 Civil Cases information published by the AO.

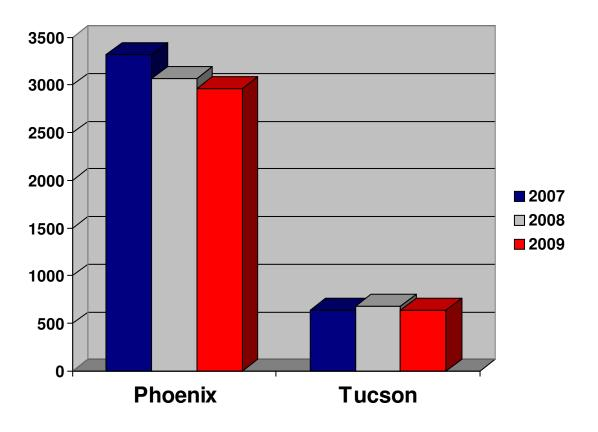
**Civil Terminated Cases** 



	FY2007	FY2008	FY2009	% Increase '08 to '09
Phoenix	3,187	2,854	2,743	-3.89%
Tucson	709	786	669	-14.89%
Civil Total	3,896	3,640	3,412	-6.3%

NOTE: Termination of a civil case is the final settlement in the case. Terminations include both civil and sealed cases. Data here are comparable to Table C-2 Civil Case information published by the AO.

**Civil Terminated Weighted Cases\*** 



	FY2007	FY2008	FY2009	% Increase '08 to '09
Phoenix	3,320	3,068	2,966	-3.34%
Tucson	644	683	642	-6.03%
Civil Total	3,964	3,752	3,608	-3.8%

NOTE: Weighted case terminations differ from case terminations in general as they only include original proceedings, removals from state court, and transfers from other districts. All other case types (remands, reopens, etc) are excluded.

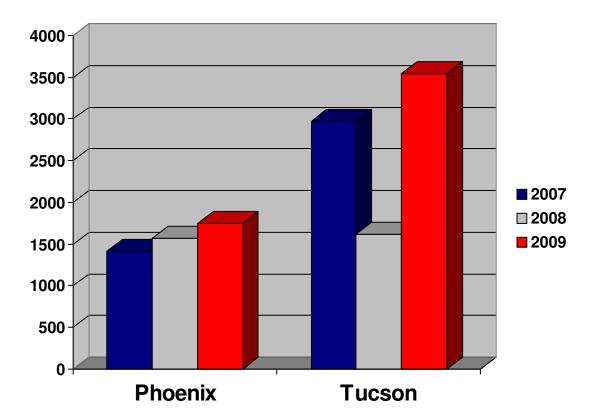
### **Civil Terminated Cases by Major Case Type - Phoenix**

	FY2007	FY2008	FY2009	% Increase '08 to '09
A - Social Security	91	102	100	-2.0%
B - Personal Injury/Product Liability	52	35	58	65.7%
C - Prisoner Petitions	1,523	1,217	939	-22.8%
D - Forfeitures/Penalties and Tax Suits	53	17	35	105.9%
E - Real Property	26	71	75	5.6%
F - Labor Suits	80	83	100	20.5%
G - Contracts	327	335	376	12.2%
H - Torts (NOT Pers Inj/Prod Liab)	142	164	165	0.6%
I - Copyright, Patent, and Trademark	213	154	147	-4.5%
J - Civil Rights	408	405	408	0.7%
K - Antitrust	6	4	1	-75.0%
L - All Other Civil	266	267	339	27.0%
Total	3,187	2,854	2,743	-3.9%

### **Civil Terminated Cases by Major Case Type - Tucson**

	FY2007	FY2008	FY2009	% Increase '08 to '09
A - Social Security	27	43	28	-34.9%
B - Personal Injury/Product Liability	9	7	9	28.6%
C - Prisoner Petitions	344	453	340	-24.9%
D - Forfeitures/Penalties and Tax Suits	24	16	15	-6.3%
E - Real Property	10	3	12	300.0%
F - Labor Suits	14	9	12	33.3%
G - Contracts	65	57	48	-15.8%
H - Torts (NOT Pers Inj/Prod Liab)	57	44	48	9.1%
I - Copyright, Patent, and Trademark	33	15	8	-46.7%
J - Civil Rights	71	72	84	16.7%
K - Antitrust	1	0	2	100.0%
L - All Other Civil	54	67	63	-6.0%
Total	709	786	669	-14.9%

NOTE: A complete list of Nature of Suits used in each category can be found in Appendix A. Data here are comparable to Table C-4 Civil Cases information published by the AO.

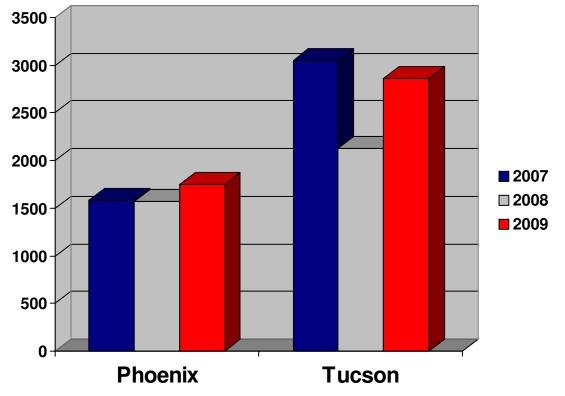


**Criminal Cases Filed** 

	FY2007	FY2008	FY2009	% Increase '08 to '09
Phoenix	1,409	1,568	1,753	11.80%
Tucson	2,969	1,618	3,543	118.97%
Cases Total	4,378	3,186	5,296	66.2%

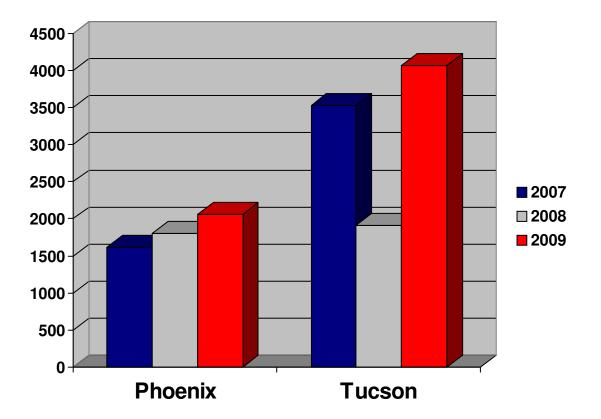
NOTE: Criminal case filings represent Felony cases and Class A Misdemeanor cases where defendant(s) consented to proceed before a Magistrate Judge. Data here are comparable to Table D-1 Cases information published by the AO.

Criminal Cases Terminated



	FY2007	FY2008	FY2009	% Increase '08 to '09
Phoenix	1,579	1,576	1,747	10.85%
Tucson	3,048	2,129	2,861	34.38%
Cases Total	4,627	3,705	4,608	24.4%

NOTE: Criminal case terminations represents Felony cases and Class A Misdemeanor cases where defendant(s) consented to proceed before a Magistrate Judge. Data here are comparable to Table D-1 Cases information published by the AO.



**Criminal Defendants Filed** 

	FY2007	FY2008	FY2009	% Increase '08 to '09
Phoenix	1,619	1,807	2,064	14.22%
Tucson	3,532	1,915	4,067	112.38%
Dfts Total	5,151	3,722	6,131	64.7%

NOTE: Each filing is associated with a single defendant against whom criminal charges have been filed. When a case involves multiple defendants, multiple filings are reported. Criminal defendant filings represent Felony defendants and Class A Misdemeanor defendants who consented to proceed before a Magistrate Judge. Data here are comparable to Table D-1 Defendants information published by the AO.

300 2500 2000 1500 1500 500 Phoenix Tucson

**Criminal Filed Weighted Defendants\*** 

	FY2007	FY2008	FY2009	% Increase '08 to '09
Phoenix	1,178	1,246	1,413	13.42%
Tucson	2,154	1,412	2,519	78.34%
Dfts Total	3,331	2,658	3,932	47.9%

NOTE: Weighted defendant filings differ from defendant filings in general as they only include original proceedings, removals from state court, and transfers from other districts. All other defendant filing types (remands, reopens, retrials, reinstatements, etc) are excluded. When multiple criminal charges are filed against a defendant, the most severe charge is counted for weighting purposes.

#### **Criminal Defendant Filings by Major Case Type - Phoenix**

	FY2007	FY2008	FY2009	% Increase '08 to '09
A - Marijuana	26	49	99	102.0%
B - All Other Drugs	157	154	149	-3.2%
C - Immigration	895	1,056	1,258	19.1%
D - Firearms and Explosives	128	96	99	3.1%
E - Fraud	45	79	126	59.5%
F - Violent Offenses	154	136	111	-18.4%
G - Sex Offenses	44	25	68	172.0%
H - Forgery and Counterfeiting	1	6	3	-50.0%
I - Larceny and Theft	36	37	35	-5.4%
J - Justice System Offenses	8	28	30	7.1%
K - Regulatory Offenses	22	9	14	55.6%
L - All Other Criminal Felony Cases	21	28	18	-35.7%
Total	1,537	1,703	2,010	18.0%

### Criminal Defendant Filings by Major Case Type - Tucson

	FY2007	FY2008	FY2009	% Increase '08 to '09
A - Marijuana	610	454	1,090	140.1%
B - All Other Drugs	196	148	196	32.4%
C - Immigration	1,588	938	1,524	62.5%
D - Firearms and Explosives	117	93	73	-21.5%
E - Fraud	39	72	44	-38.9%
F - Violent Offenses	49	40	53	32.5%
G - Sex Offenses	19	25	21	-16.0%
H - Forgery and Counterfeiting	8	3	5	66.7%
I - Larceny and Theft	70	51	41	-19.6%
J - Justice System Offenses	16	18	22	22.2%
K - Regulatory Offenses	14	12	35	191.7%
L - All Other Criminal Felony Cases	62	15	17	13.3%
Total	2,788	1,869	3,121	67.0%

NOTE: A complete list of Offense Types used in each category can be found in Appendix B. Data here are comparable to Table D-2 Defendants information published by the AO. Misdemeanor fiings are excluded.

3500 3000 2500 2000 1500 500 500 Phoenix Tucson

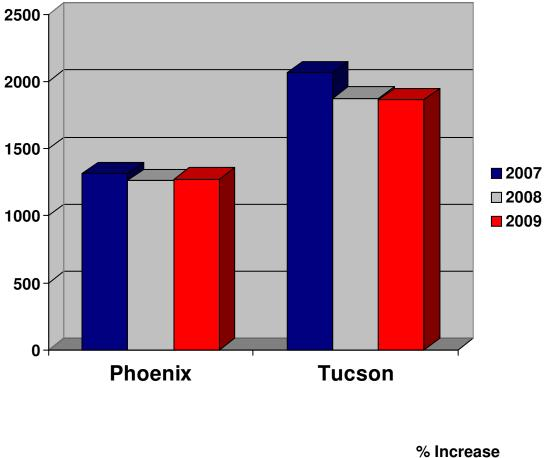
<b>Criminal Defendan</b>	ts Terminated
--------------------------	---------------

	FY2007	FY2008	FY2009	% Increase '08 to '09
Phoenix	1,799	1,790	1,947	8.77%
Tucson	3,431	2,555	3,237	26.69%
Dfts Total	5,230	4,345	5,184	19.3%

. . .

NOTE: Each termination is associated with a single defendant against whom criminal charges have been terminated. Criminal defendant terminations represents Felony defendants and Class A Misdemeanor defendants who consented to proceed before a Magistrate Judge. Data here are comparable to Table D-1 Defendants information published by the AO.

**Criminal Terminated Defendants Weighted\*** 



	FY2007	FY2008	FY2009	'08 to '09
Phoenix	1,312	1,261	1,270	0.74%
Tucson	2,064	1,873	1,863	-0.57%
Dfts Total	3,376	3,134	3,133	0.0%

NOTE: Weighted defendant terminiations differ from defendant terminations in general as they only include original proceedings, removals from state court, and transfers from other districts. All other defendant types (remands, reopens, retrials, reinstatements, etc) are excluded. When multiple criminal charges are terminated for a defendant, the most severe charge is counted for weighting purposes.

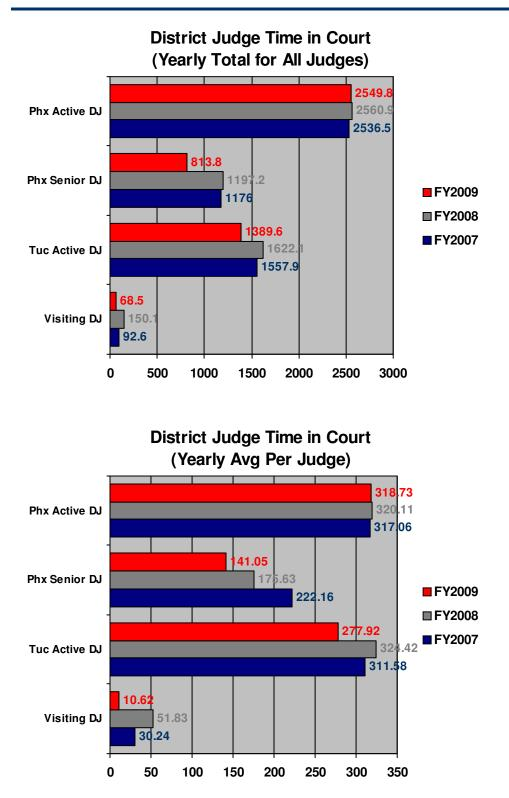
#### **Criminal Defendant Terminations by Major Case Type - Phoenix**

	FY2007	FY2008	FY2009	% Increase '08 to '09
A - Marijuana	62	53	53	0.0%
B - All Other Drugs	219	154	151	-1.9%
C - Immigration	820	963	1,254	30.2%
D - Firearms and Explosives	155	109	94	-13.8%
E - Fraud	91	56	54	-3.6%
F - Violent Offenses	141	164	106	-35.4%
G - Sex Offenses	44	40	36	-10.0%
H - Forgery and Counterfeiting	2	2	7	250.0%
I - Larceny and Theft	55	42	41	-2.4%
J - Justice System Offenses	14	21	27	28.6%
K - Regulatory Offenses	34	19	19	0.0%
L - All Other Criminal Felony Cases	23	24	24	0.0%
Total	1,660	1,647	1,866	13.3%

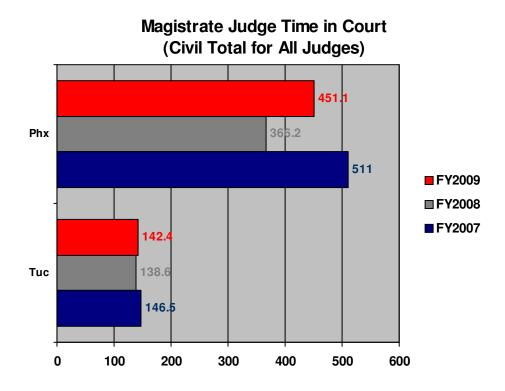
### Criminal Defendant Terminations by Major Case Type - Tucson

	FY2007	FY2008	FY2009	% Increase '08 to '09
A - Marijuana	562	581	585	0.7%
B - All Other Drugs	194	195	173	-11.3%
C - Immigration	1,528	1,357	1,176	-13.3%
D - Firearms and Explosives	102	109	93	-14.7%
E - Fraud	67	47	32	-31.9%
F - Violent Offenses	35	41	33	-19.5%
G - Sex Offenses	6	21	26	23.8%
H - Forgery and Counterfeiting	4	10	3	-70.0%
I - Larceny and Theft	55	44	36	-18.2%
J - Justice System Offenses	18	13	22	69.2%
K - Regulatory Offenses	34	27	31	14.8%
L - All Other Criminal Felony Cases	38	29	21	-27.6%
Total	2,643	2,474	2,231	-9.8%

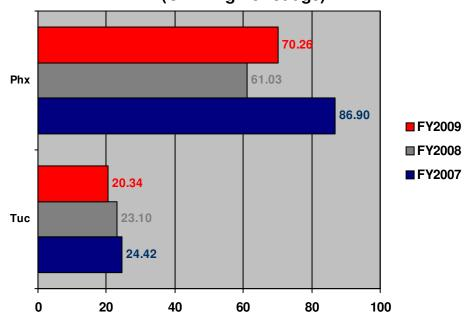
NOTE: A complete list of Offense Types used in each category can be found in Appendix B. Data here are comparable to Table D-4 Defendants information published by the AO. Misdemeanor terminations are excluded.



\* In 2007, there were seven Visiting Judges. In 2008, there were eight Visiting Judges. In 2009, there were four Visiting Judges.



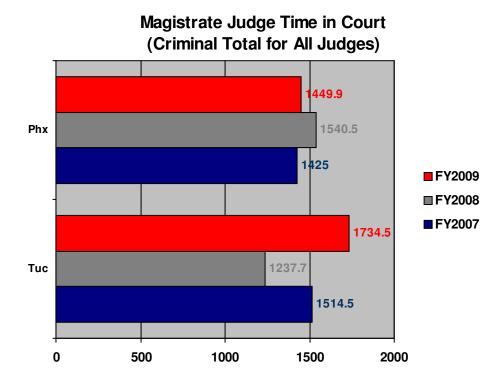
Magistrate Judge Time in Court (Civil Avg Per Judge)



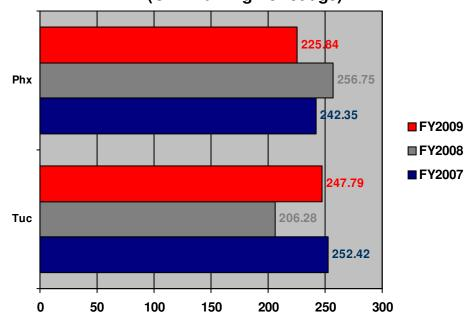
\* In 2007, there were six MJs in Phoenix for ten months and five MJs for two months; six MJs in Tucson.

\* In 2008, there were six MJs in Phoenix, six MJs in Tucson.

\* In 2009, there were six MJs in Phoenix, one part-time magistrate for 5 months; six MJs in Tucson for three months and seven MJs for 9 months.



Magistrate Judge Time in Court (Criminal Avg Per Judge)

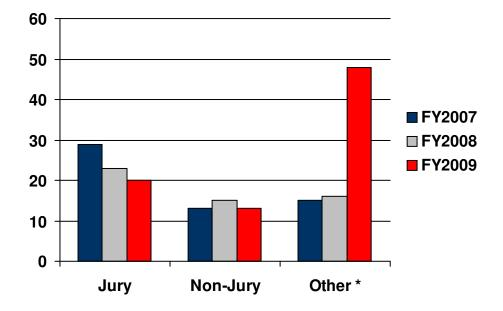


\* In 2007, there were six MJs in Phoenix for ten months and five MJs for two months; six MJs in Tucson.

\* In 2008, there were six MJs in Phoenix, six MJs in Tucson.

\* In 2009, there were six MJs in Phoenix, one part-time magistrate for 5 months; six MJs in Tucson for three months and seven MJs for 9 months.

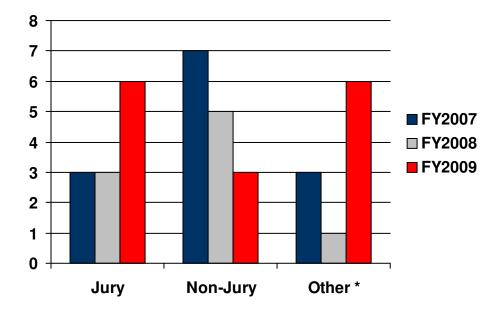
**Total Civil Trials - Phoenix** 



				% Increase
Trial Type	FY2007	FY2008	FY2009	'08 to '09
Jury	29	23	20	-13.0%
Non-Jury	13	15	13	-13.3%
Other *	15	16	48	200.0%
<b>Civil Trial Totals</b>	57	54	81	50.0%

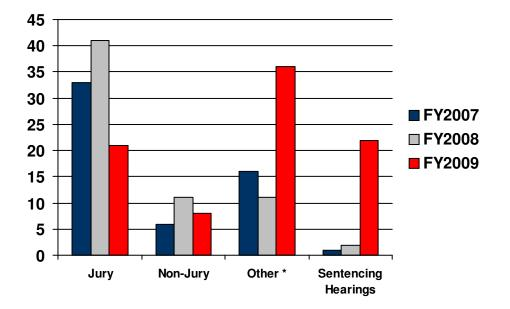
NOTE: Data are attributed to the month in which the trial completes. "Other" trials includes contested hearings on motions for preliminary injunctions, temporary restraining orders, evidence, or other matters not resulting in a final judgment or verdict. Data here are comparable to Table T-1 Civil Trials information published by the AO.

**Total Civil Trials - Tucson** 



Trial Type	FY2007	FY2008	FY2009	% Increase '08 to '09
Jury	3	3	6	100.0%
Non-Jury	7	5	3	-40.0%
Other *	3	1	6	500.0%
<b>Civil Trial Totals</b>	13	9	15	66.7%

NOTE: Data are attributed to the month in which the trial completes. "Other" trials includes contested hearings on motions for preliminary injunctions, temporary restraining orders, evidence, or other matters not resulting in a final judgment or verdict. Data here are comparable to Table T-1 Civil Trials information published by the AO.

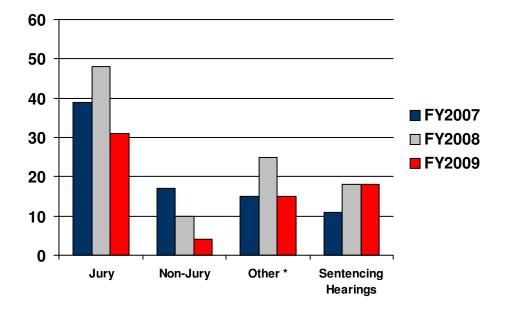


### **Total Criminal Trials - Phoenix**

				% Increase
Trial Type	FY2007	FY2008	FY2009	'08 to '09
Jury	33	41	21	-48.8%
Non-Jury	6	11	8	-27.3%
Other *	15	11	31	181.8%
Sentencing Hearing	1	2	22	1000.0%
Criminal Trial Totals	<b>5</b> 5	65	82	26.2%

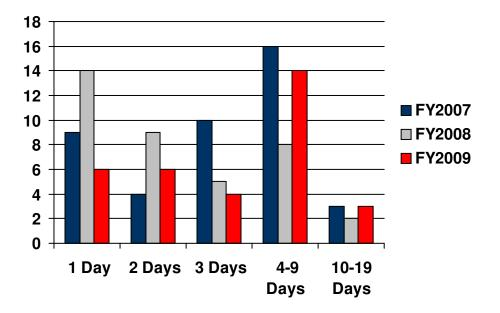
NOTE: Data are attributed to the month in which the trial completes. "Other" trials includes contested hearings on motions for preliminary injunctions, temporary restraining orders, evidence, or other matters not resulting in a final judgment or verdict. Data here are comparable to Table T-1 Criminal Trials information published by the AO.

**Total Criminal Trials - Tucson** 



				% Increase
Trial Type	FY2007	FY2008	FY2009	'08 to '09
Jury	39	48	31	-35.4%
Non-Jury	17	10	4	-60.0%
Other *	15	25	13	-48.0%
Sentencing Hearing	11	18	18	0.0%
<b>Criminal Trial Totals</b>	82	101	66	-34.7%

NOTE: Data are attributed to the month in which the trial completes. "Other" trials includes contested hearings on motions for preliminary injunctions, temporary restraining orders, evidence, or other matters not resulting in a final judgment or verdict. Data here are comparable to Table T-1 Criminal Trials information published by the AO.

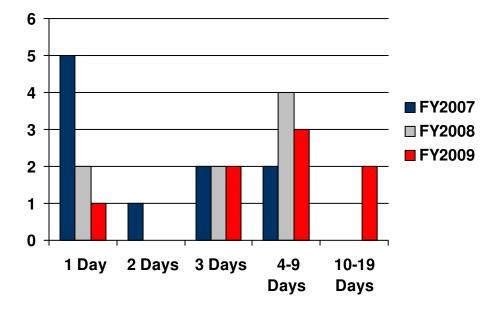


Length of Civil Trials - Phoenix

	FY2007	FY2008	FY2009	% Increase '08 to '09
1 Day	9	14	6	-57.1%
2 Days	4	9	6	-33.3%
3 Days	10	5	4	-20.0%
4-9 Days	16	8	14	75.0%
10-19 Days	3	2	3	50.0%
Trial Days Totals	42	38	33	-13.2%

Note: includes trials conducted by district and appellate judges only. All trials conducted by magistrate judges are excluded. Excludes hearings on temporary restraining orders and preliminary injunctions, hearings on contested motions, and other contested proceedings not resulting in a verdict or judgment. Only includes Non-Jury and Jury trials. Data here are comparable to Table T-2 Trial Lengths information published by the AO.

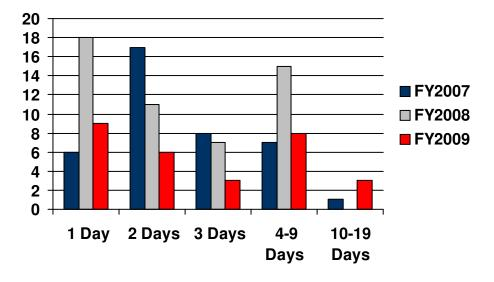
Length of Civil Trials - Tucson



				% Increase
	FY2007	FY2008	FY2009	'08 to '09
1 Day	5	2	1	-50.0%
2 Days	1	0	0	0.0%
3 Days	2	2	2	0.0%
4-9 Days	2	4	3	-25.0%
10-19 Days	0	0	2	100.0%
Trial Days Totals	10	8	8	0.0%

Note: includes trials conducted by district and appellate judges only. All trials conducted by magistrate judges are excluded. Excludes hearings on temporary restraining orders and preliminary injunctions, hearings on contested motions, and other contested proceedings not resulting in a verdict or judgment. Only includes Non-Jury and Jury trials. Data here are comparable to Table T-2 Trial Lengths information published by the AO.

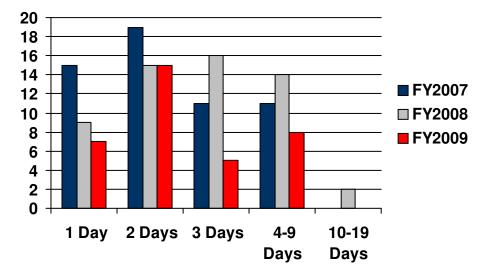
Length of Criminal Trials -Phoenix



			c	% Increase
	FY2007	FY2008	FY2009	'08 to '09
1 Day	6	18	9	-50.0%
2 Days	17	11	6	-45.5%
3 Days	8	7	3	-57.1%
4-9 Days	7	15	8	-46.7%
10-19 Days	1	0	3	100.0%
Trial Days Totals	39	51	29	-43.1%

Note: includes trials conducted by district and appellate judges only. All trials conducted by magistrate judges are excluded. Excludes hearings on supervised release proceedings, probation revocation proceedings, hearings on contested motions, and other contested proceedings not resulting in a verdict or judgment. Only includes Non-Jury and Jury trials. Data here are comparable to Table T-2 Trial Lengths information published by the AO.

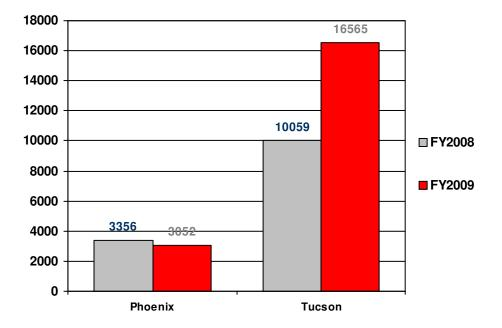




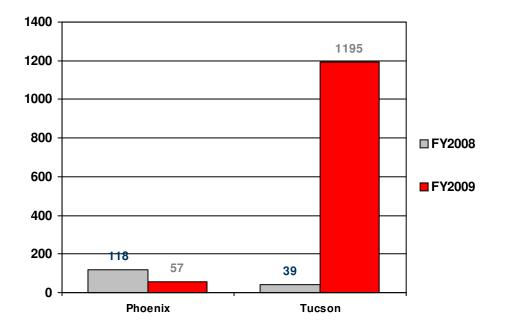
			(	% Increase
	FY2007	FY2008	FY2009	'08 to '09
1 Day	15	9	7	-22.2%
2 Days	19	15	15	0.0%
3 Days	11	16	5	-68.8%
4-9 Days	11	14	8	-42.9%
10-19 Days	0	2	0	-100.0%
Trial Days Totals	56	56	35	-37.5%

Note: includes trials conducted by district and appellate judges only. All trials conducted by magistrate judges are excluded. Excludes hearings on supervised release proceedings, probation revocation proceedings, hearings on contested motions, and other contested proceedings not resulting in a verdict or judgment. Only includes Non-Jury and Jury trials. Data here are comparable to Table T-2 Trial Lengths information published by the AO.

Magistrate Judge Petty Offense Dispositions



Magistrate Judge Misdemeanor Dispositions



NOTE: Misdemeanor dispositions are Class A Misdemeanor cases where defendant(s) consented to proceed before a Magistrate Judge. Petty dispositions do not include CVB dispositions. Data here are comparable to Table M-1a and M-2a Defendants Disposed information published by the AO.

			% Increase
	FY2008	FY2009	<u>'08 to '09</u>
Alcohol	48	43	-10.4%
Assault	10	12	20.0%
Camping	5	10	100.0%
DestroyProp	3	2	-33.3%
Disorderly	17	21	23.5%
Drugs	2	10	400.0%
DwiDui	55	60	9.1%
Fraud	1	2	100.0%
HuntFish	6	1	-83.3%
Immigration	2,124	2,451	15.4%
Other	19	26	36.8%
OtherTraffic	24	34	41.7%
Theft	2	5	150.0%
Timber	0	4	100.0%
Trespass	1	5	400.0%
Weapons	4	0	-100.0%
Total	2,321	2,686	15.7%

### Petty Offense Dispositions by Type - Phoenix

#### Petty Offense Dispositions by Type - Tucson

			% Increase
	FY2008	FY2009	'08 to '09
Alcohol	0	1	100.0%
Assault	1	4	300.0%
Camping	1	6	500.0%
DestroyProp	0	0	0.0%
Disorderly	1	0	-100.0%
Drugs	2	5	150.0%
DwiDui	15	10	-33.3%
Fraud	4	5	25.0%
HuntFish	19	37	94.7%
Immigration	9,961	16,471	65.4%
Other	16	9	-43.8%
OtherTraffic	14	13	-7.1%
Theft	1	0	-100.0%
Timber	1	0	-100.0%
Trespass	2	2	0.0%
Weapons	0	0	0.0%
Total	10,038	16,563	65.0%

	FY2008	FY2009	% Increase '08 to '09
Misd Assault	4	1	-75.0%
Misd Drugs	0	0	0.0%
Misd Fraud	37	29	-21.6%
Misd Mail	1	1	0.0%
Misd Other	40	11	-72.5%
Misd Theft	2	9	350.0%
Misd Traffic	2	1	-50.0%
Misd Trespass	1	0	-100.0%
Misd Weapons	0	1	100.0%
Total	87	53	-39.1%

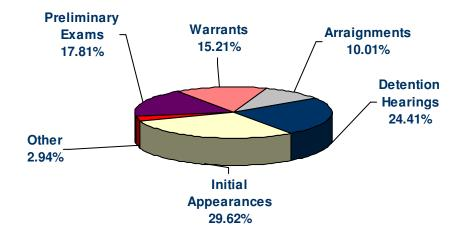
### **Misdemeanor Dispositions by Type - Phoenix**

#### **Misdemeanor Dispositions by Type - Tucson**

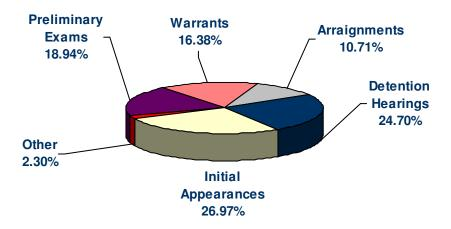
			% Increase
	FY2008	FY2009	'08 to '09
Misd Assault	2	2	0.0%
Misd Drugs	0	0	0.0%
Misd Fraud	5	991	19720.0%
Misd Mail	4	5	25.0%
Misd Other	10	196	1860.0%
Misd Theft	3	0	-100.0%
Misd Traffic	2	1	-50.0%
Misd Trespass	1	0	-100.0%
Misd Weapons	0	0	0.0%
Total	27	1,195	4325.9%

NOTE: Misdemeanor dispositions are Class A Misdemeanor cases where defendant(s) consented to proceed before a Magistrate Judge. Data here are comparable to Table M-1 Defendants Disposed information published by the AO. Petty Dispositions on prior page are all convictions in Petty Offense cases excluding CVB cases. Data there are comparable to Table M-2 Defendants Disposed information published by the AO.

### MJ Preliminary Proceedings Under U.S. 28 § 636(a) FY2008 Phoenix Division

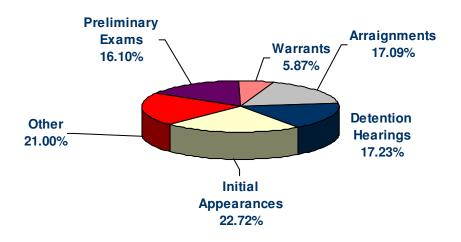


### MJ Preliminary Proceedings Under U.S. 28 § 636(a) FY2009 Phoenix Division

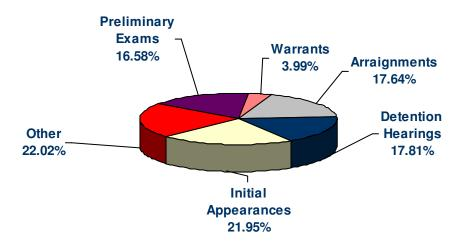


NOTE: Other category includes: attorney appointment, material witness, and bail review/nebbia hearings. Data here are comparable to Table M-3 Preliminary Proceeding information published by the AO.

MJ Preliminary Proceedings Under U.S. 28 § 636(a) FY2008 Tucson Division

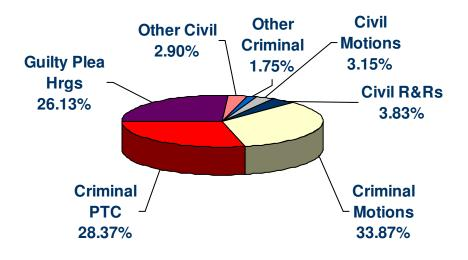


### MJ Preliminary Proceedings Under U.S. 28 § 636(a) FY2009 Tucson Division

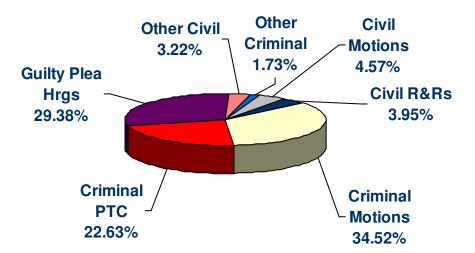


NOTE: Other category includes: attorney appointment, material witness, and bail review/nebbia hearings. Data here are comparable to Table M-3 Preliminary Proceeding information published by the AO.

MJ DUTIES UNDER U.S. 28 § 636(b) - FY2008 Phoenix

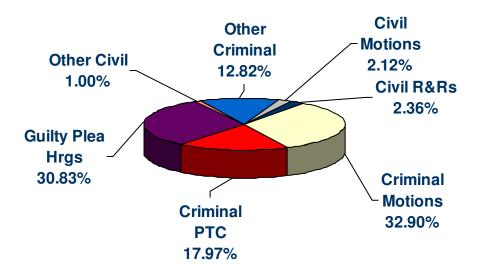


# MJ DUTIES UNDER U.S. 28 § 636(b) - FY2009 Phoenix

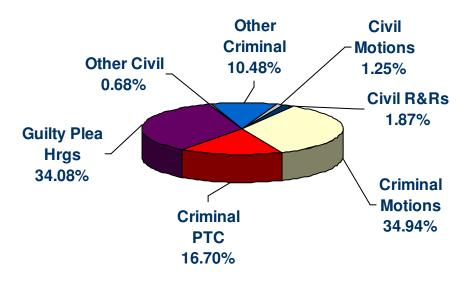


Other Criminal includes: supervised release, mental compentency, evidentiary, motion, probation revocation hearings and writs. Other Civil includes: non-consent settlement conferences, pretrial conferences, evidentiary hearings, motion hearings, and fee applications. Data here are comparable to Table M-4 and M-4a Matters Handled by Magistration Judges information published by the AO.

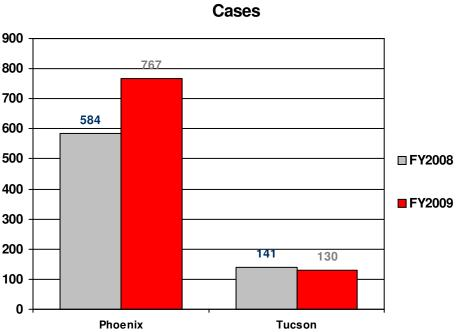
### MJ DUTIES UNDER U.S. 28 § 636(b) - FY2008 Tucson



### MJ DUTIES UNDER U.S. 28 § 636(b) - FY2009 Tucson

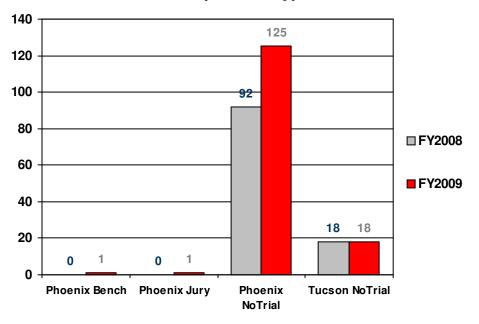


Other Criminal includes: supervised release, mental compentency, evidentiary, motion, probation revocation hearings and writs. Other Civil includes: non-consent settlement conferences, pretrial conferences, evidentiary hearings, motion hearings, and fee applications. Data here are comparable to Table M-4 and M-4a Matters Handled by Magistration Judges information published by the AO.

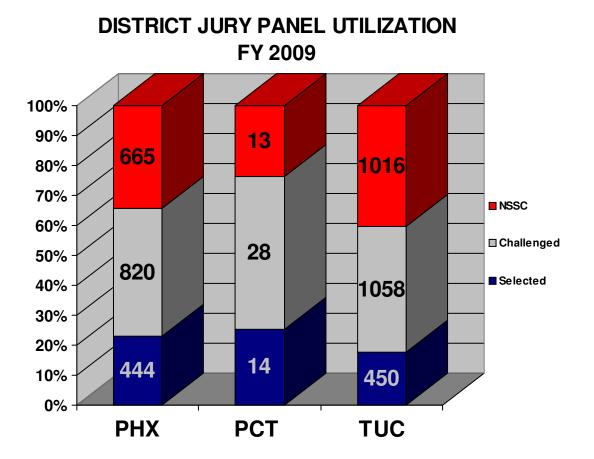


Magistrate Judge Orders Issued in Consent Cases

> Magistrate Judge Consent Case Disposition Type

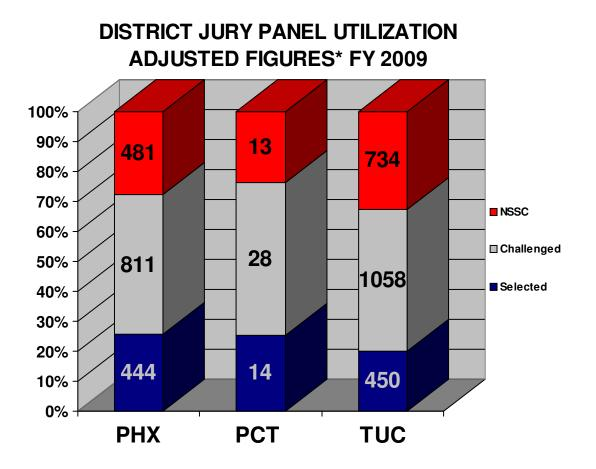


Data here are comparable to Table M-5 Civil Cases Terminated information published by the AO.



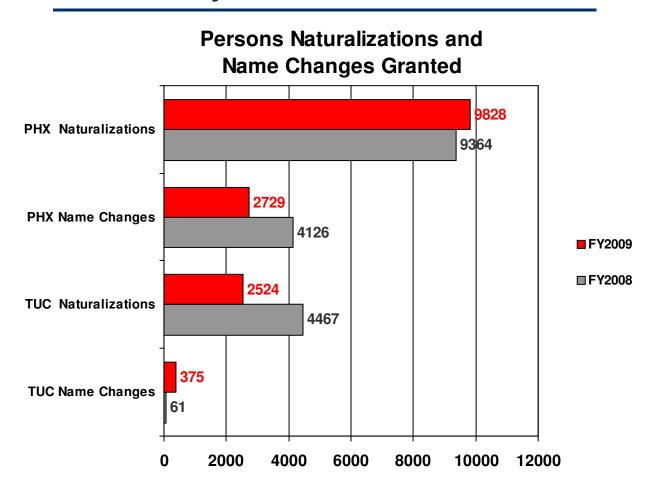
	<b>Total Jurors</b>	Selected	Challenged	NSSC
РНХ	1,929	444	820	665
PCT	55	14	28	13
TUC	2,524	450	1,058	1,016
Total	4,508	908	1,906	1,694

NOTE: These numbers include all information submitted to the Adminstrative Office with regards to Jury Utilization.



	Total Jurors	Selected	Challenged	NSSC
PHX	1,736	444	811	481
PCT	55	14	28	13
TUC	2,242	450	1,058	734
Total	4,033	908	1,897	1,228

NOTE: The purpose of this chart is to exclude trials that unavoidably but adversely impact utilization figures. Trials that plea/settle the day of jury selection or that take multiple days for voir dire are examples of such situations. By excluding the trials that plea/settle and combining multiple day jury selection into one day, a more realistic picture of utilization statistics emerges. Therefore, these totals are adjusted to exclude trials that plea the morning of jury selection and to treat multiple day selections as one day.

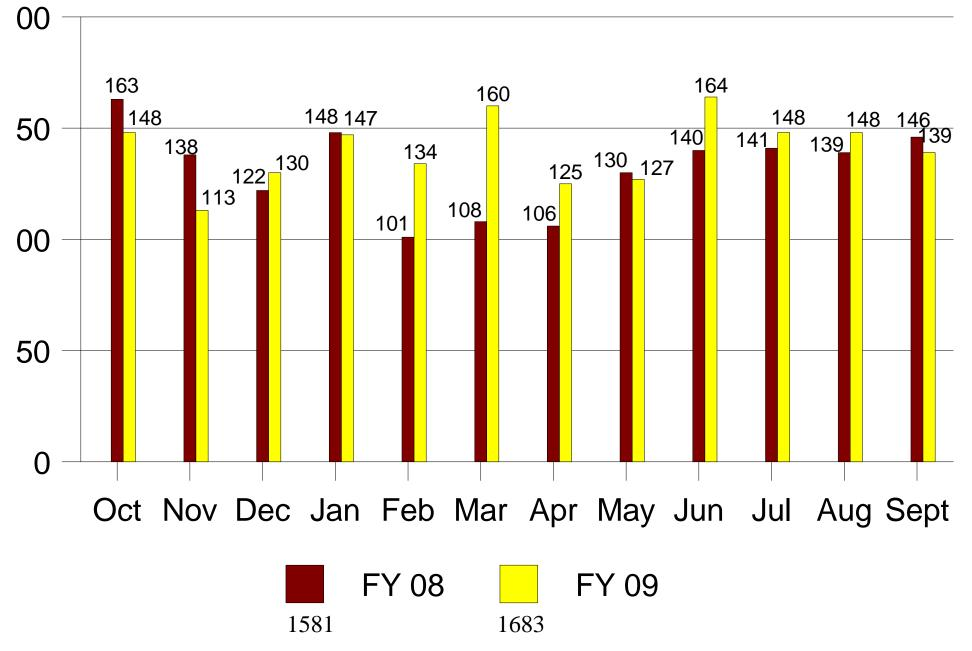


# **Probation Statistics**

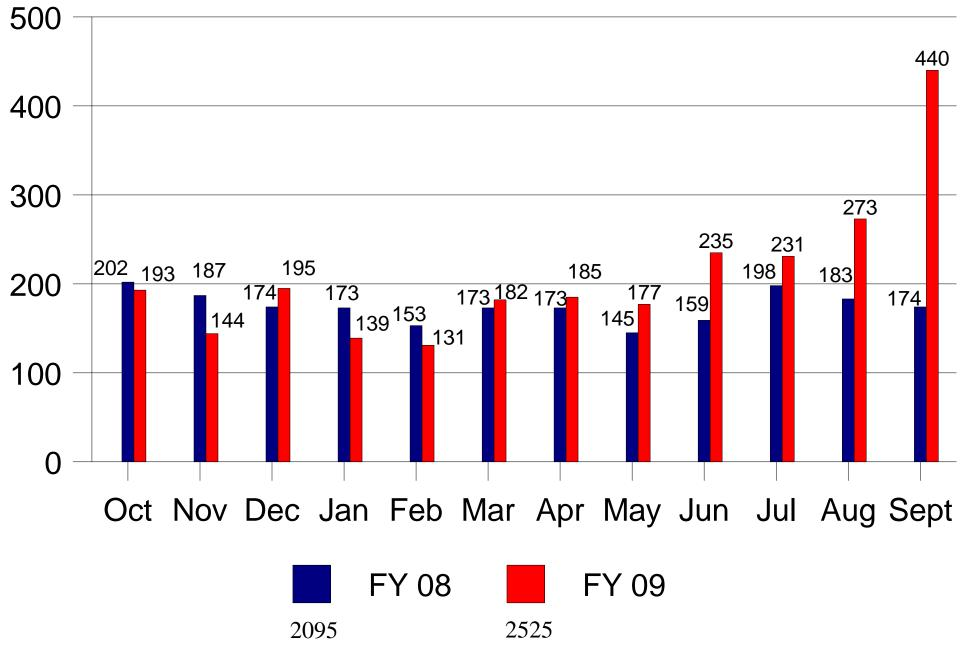
#### 579\_ 305 <sub>299</sub> 254 265 281 Oct Nov Dec Jan Feb Mar Apr May Jun Jul Aug Sept FY 08 FY 09

# **District of Arizona Presentence Report Completions**

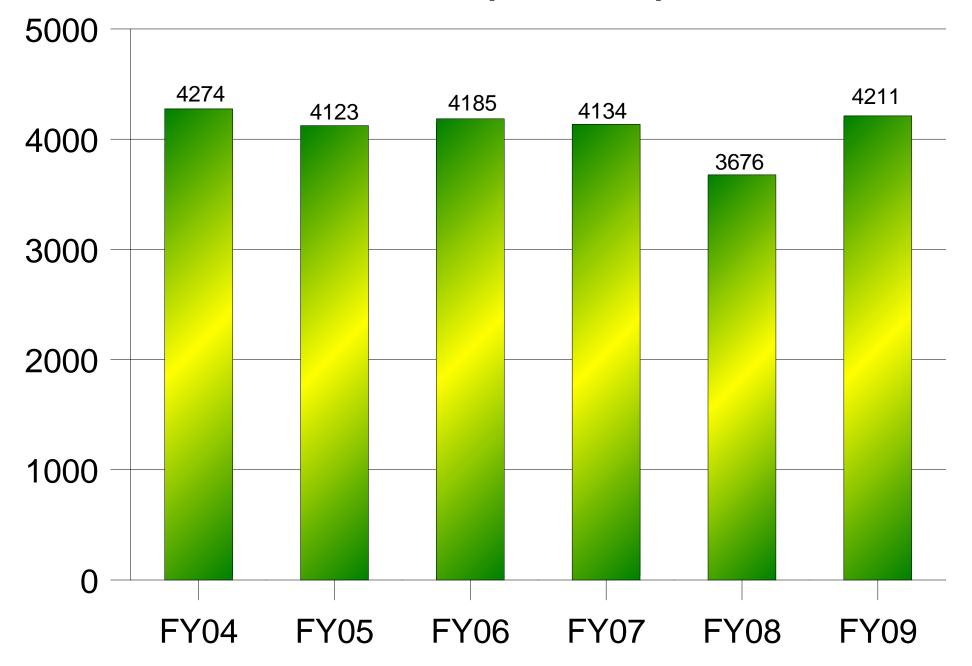
# **Phoenix PSRs Completed**



# **Tucson PSRs Completed**



# **Presentence Reports Completed**



# District's Supervision Caseload 2009

3167

3231

64

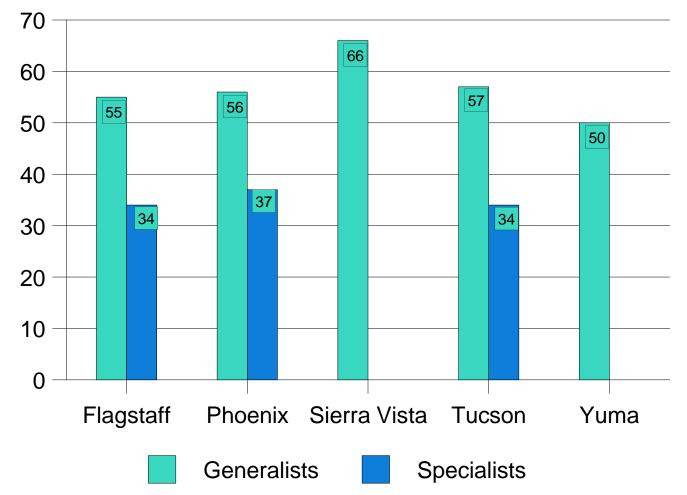
October 2008 October 2009 Net Increase

# Supervision Workload for Fiscal Year 2009

**Activated Cases** 

	1st Qtr	2nd Qtr	3rd Qtr	4th Qtr	Total
Flagstaff	66	62	54	46	228
Phoenix	179	196	213	198	786
Sierra Vista	15	23	8	11	57
Tucson	153	169	182	161	665
Yuma	24	21	12	20	77
Total	437	471	469	436	1813

# Average Caseload for Fiscal Year 2009



# Successful Terminations Fiscal Year 2009

	Early Terminations	Expirations	Total
Flagstaff	19	110	129
Phoenix	120	246	366
Sierra Vista	30	22	52
Tucson	118	156	274
Yuma	15	36	51
Total	302	570	872

# Revocation by Type Fiscal Year 2009

	New Crime	Technical	Total
Flagstaff	11	70	81
Phoenix	55	242	297
Sierra Vista	4	16	20
Tucson	71	166	237
Yuma	0	9	9
Total	141	503	644

#### **APPENDIX A - Nature of Suit Codes Used in Civil Litigation Categories**

#### SOCIAL SECURITY

861 HIA (42 USC § 1395ff(b)) 862 Black Lung (30 USC § 923) 863 DIWC (42 USC § 405(g)) 864 SSID Title XVI 865 RSI (42 USC § 405(g))

#### PERSONAL

#### INJURY/PROPERTY LIABILITY

315 Airplane product liability
345 Marine - product liability
355 Motor vehicle - product liability
365 Personal injury - product liability
368 Asbestos personal injury - product liability

#### PRISONER PETITIONS

463 Habeas Corpus – Alien Detainee 510 Vacate Sentence (28 USC § 2255) 530 Habeas Corpus 535 Habeas Corpus – Death Penalty 540 Mandamus and other 550 Prisoner - Civil Rights 555 Prisoner – Prison Condition

#### FORFEITURE AND PENALTY

610 Agriculture Acts 620 Food and Drug Acts 630 Liquor Laws 640 Railroad and trucks 650 airline regulations 660 Occupational safety/health 690 Other forfeiture and penalty suits 870 Tax Suits 871 IRS - Third Party Suits (26 USC § 7609))

#### REAL PROPERTY

210 Land Condemnation220 Foreclosure230 Rent, lease, ejectment240 Torts to land245 Tort - product liability290 Other real property actions

#### <u>COPYRIGHT, PATENT AND</u> <u>TRADEMARK</u>

820 Copyright 830 Patent 840 Trademark

#### LABOR LAWS

710 Fair Labor Standards Act 720 Labor/Management Relations Act 730 Labor/Management Reporting and Disclosure Act 740 Railway Labor Act 790 Other labor litigation 791 Employee retirement Income Security Act Of 1974

#### **CONTRACT**

110 Insurance
120 Marine
130 Miller Act
140 Negotiable instruments
150 Recovery of overpayments and enforcement of judgment
151 Recovery of overpayments under the Medicare Act
152 Recovery of defaulted student loans
153 Recovery of overpayment of veterans benefits
160 Stockholders suits
190 Other contract actions
195 Contract product liability

#### TORTS - PERSONAL

PROPERTY DAMAGE 310 Airplane 320 Assault, libel and slander 330 Federal Employers' liability 340 Marine 350 Motor vehicle 360 Other personal injury 362 Personal injury - medical malpractice 370 Other Fraud 371 Truth in Lending 380 Other personal property damage 385 Property damage - product liability

#### CIVIL RIGHTS

440 Other Civil Rights
441 Voting
442 Jobs
443 Accommodations
444 Welfare
445 Amer. W/Disabilities Employment
446 Amer. w/Disabilities - Other

#### ANTITRUST

410 Antitrust

#### OTHER STATUTES

400 State re-apportionment 422 Bankruptcy Appeals Rule 801 423 Withdrawal 430 Banks and Banking 450 Interstate Commerce 460 Deportation 462 Naturalization, Pet For Hearing of Denial 465 Other Immigration Actions 470 Racketeer Influenced and Corrupt Organization (Eff. 11/15/85) 480 Consumer Credit 490 Cable Satellite/TV 810 Selective Service 850 Securities, Commodities, Exchange 875 Customer Challenge (12 USC § 3410) 890 Other Statutory Actions 891 Agricultural Acts 892 Economic Stabilization Act 893 Environmental Matters 894 Energy Allocation Act 895 Freedom of Information Act of 1974 900 Appeal of Fee Determination Under Equal Access to Justice Act 950 Constitutionality of state statutes 990 Other

#### APPENDIX B – Offense Types Used in Criminal Categories

#### MARIJUANA

Sell, distribute, or dispense 6501 Import/export 6502 Manufacture 6503 Possession 6504

#### ALL OTHER DRUGS

Sell, distribute, or dispense 6701, 6801 Import/export 6702, 6802 Manufacture 6703, 6803 Possession 6704, 6804 Other drug offenses 6500, 6505, 6600, 6700, 6705, 6706, 6707, 6800, 6805, 6806, 6807, 6808, 6809, 6810, 6900, 6905, 6907, 6909, 6911

#### **IMMIGRATION**

Alien smuggling 8730 Improper entry by alien 8710 Improper reentry by alien 8720 Fraud and misuse of visa/permits 8731 Other immigration offenses 8740, 8750

#### FIREARMS AND EXPLOSIVES

Possession by prohibited persons 7800, 7820 Furtherance of violent/drug trafficking crimes 7831 Other firearm offenses 7830 Explosives 9994

#### FRAUD

Tax 4510, 4520, 4530, 4540, 4931, 4932, 4933, 8901 Financial institutions 4600, 4601 Securities and exchange 4910, 4920 Mail 8500 Wire, radio or television 8600 Bankruptcy 4900 Social security 4950 False impersonation 4960 Citizenship and naturalization 4970 Passport 4980 Identification documents & information 8201 False claims and services, government 8200 False statements 4991 Conspiracy to defraud the United States 4992, 4993 Unauthorized access devices 4995 Computer 4996 Health care 4998 Attempt and conspiracy to defraud 4700 Other fraud offenses 4800, 4940, 4941, 4994, 4997, 4999, 7331, 9915, 9916

#### VIOLENT OFFENSES

Homicide 0100, 0101, 0200, 0201, 0300, 0301, 0310, 0311 Robbery bank 1100 Other robbery offenses 1200, 1400 Assault 1500, 1501, 1560, 1600, 1601, 1602 Kidnapping 7600, 7601, 7610, 7611 Racketeering-violent crime 1700, 7410, 7478 Carjacking 1800 Terrorism 9957 Other violent offenses 6120, 6121

#### SEX OFFENSES

Sexual abuse of adults 6100 Sexual abuse of minors 6110 Sexually explicit material 5900 Transportation for illegal sexual activity 6301 Sex offender registry 6400 Other sex offenses 6200, 6300

FORGERY AND COUNTERFEITING Forgery and counterfeiting 5500, 5600, 5710, 5720, 5800

#### LARCENY AND THEFT

Bank 3100 Postal 3200 Interstate shipments 3300 Theft, U.S. property 3400 Theft, maritime jurisdiction 3500 Transportation, etc., stolen property 3600 Other larceny and theft offenses 3700, 3800

#### JUSTICE SYSTEM OFFENSES

Aiding, abetting, accessory, etc 7320 Obstruction of justice 9992 Escape from custody 7310, 7313 Failure to appear 7311, 7312 Perjury 7700 Contempt 9921, 9922

#### REGULATORY OFFENSES

Civil rights 9901, 9902, 9954 Copyright 9912 Food and drug 9400 Hazardous waste-treatment, disposal, storage 9001 Telegraph, telephone, and radiograph 9910, 9911, 9947 National defense 9710, 9720, 9730, 9740, 9741, 9751, 9752, 9753, 9754, 9755, 9770, 9780, 9790, 9791, 9793, 9905, 9950 Antitrust 9200 Labor 9300, 9929, 9952 Game & conservation 9130, 9920 National parks/recreation 9150, 9990

#### ALL OTHER CRIMINAL FELONY CASES

Burglary 2100, 2200, 2300, 2400 Bank embezzlement 4100 Postal service embezzlement 4200 Financial institutions embezzlement 4320, 4330 Other embezzlement offenses 4310, 4340, 4350, 4390 Auto theft 5100, 5200 Bribery 7100 Money laundering 7477 **RICO 7480** Racketeering general 7471, 7473 Extortion, and threats 7400, 7401, 7420, 7430, 7440, 7450, 7460, 7470, 7472, 7474, 7475, 7481, 7482, 7490 Gambling and lottery 7500, 7520, 7530 Failure to pay child support 8100 Other general offenses 7130, 7131, 7314, 7330, 7910, 7920, 7930, 7950, 7961, 7962, 7990, 7991, 9115, 9760, 9792, 9810, 9820, 9940, 9941, 9942 Other property offenses 7940, 7941, 9923, 9944, 9991, 9996

U.S. District Court: Office of the Clerk of Court for the District of Arizona - Annual Statistical Report - Appendix B